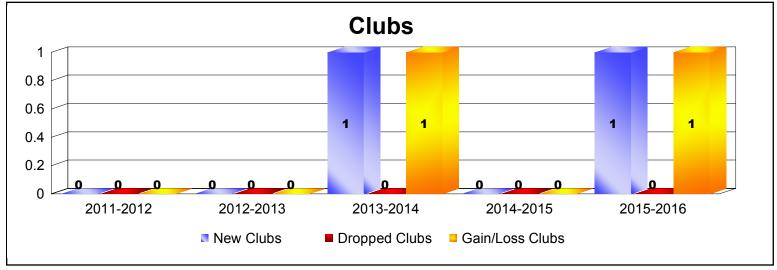
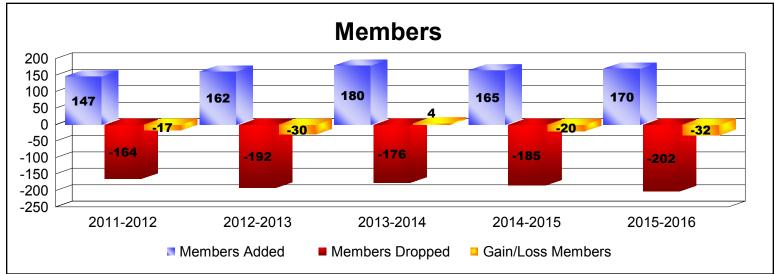
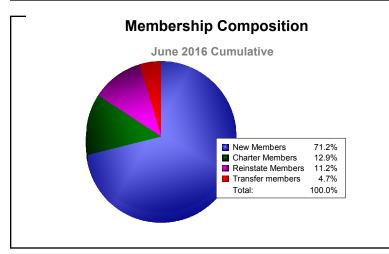
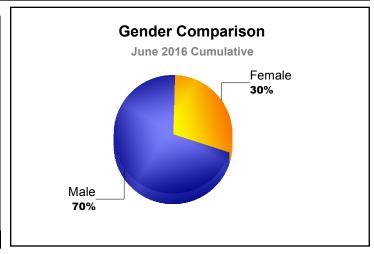
District 13 OH4 As of June 2016 Cumulative

Year	New Clubs	Dropped Clubs	Gain/ Loss Clubs	New Members	Charter Members	Reinstate Members	Transfer Members	Total Member Added	Total Members Dropped	Gain/ Loss Members
2011-2012	0	0	0	132	0	8	7	147	-164	-17
2012-2013	0	0	0	142	0	11	9	162	-192	-30
2013-2014	1	0	1	132	24	5	19	180	-176	4
2014-2015	0	0	0	146	4	9	6	165	-185	-20
2015-2016	1	0	1	121	22	19	8	170	-202	-32
Average	0	0	0	135	10	10	10	165	-184	-19









MBR0065 Page 1 of 1 9/15/2016 10:45:29AM